SONY



XCD Series

IEEE 1394.B Digital Cameras



Sony's New XCD Series – With the IEEE 1394b Interface and a Number of Resolutions and Frame Rates to Choose From – Selecting the Right Camera for Your Machine Vision Application Has Never Been Easier

Sony, a renowned leader in digital camera technology, is introducing six new models to its XCD Series: the XCD-U100/U100CR, the XCD-SX90/SX90CR, and the XCD-V60/V60CR. Featuring outstanding picture quality, high-speed image capturing, and the digital 1394b interface, this new XCD Series is perfect for high-quality industrial and manufacturing solutions.

The XCD-U100/U100CR incorporates a 1/1.8-type IT CCD that captures extremely, high-quality, detailed images with an ultra-high resolution of 1600 x 1200 (UXGA). The XCD-SX90/SX90CR employs a Sony unique CCD that achieves a frame rate of up to 30 fps at 1280 x 960 (SXGA) resolution. The XCD-V60/V60CR achieves up to 90 fps at VGA resolution, which is commonly used in many machine-vision applications. With this wide range of new solutions – each with feature-rich benefits – it's never been easier to select the right camera for your specific machine vision applications.

The new XCD Series of cameras adopts the IEEE 1394b interface that supports the IIDC protocol. By utilizing this interface, users can transfer images to a host PC at speeds of up to 800 Mb/s. Moreover, because multiple cameras can be connected in a daisy-chain configuration, users can enjoy the benefits of simplified operation in a multi-camera system. When these XCD cameras are daisy-chained, Bus Synchronization and Broadcast Delivery are available. With Bus Synchronization, users can capture images from different angles simultaneously simply by sending a single trigger from the host PC. Broadcast Delivery allows users to capture images from multiple cameras using a software trigger instead of a hardware trigger, which helps to minimize the occurrence of false triggers. This function also enables users to change the settings of multiple cameras simultaneously.

Their compact design and rugged body enables the XCD Series to be integrated into a wide variety of industrial environments. In addition, the XCD series incorporates other features such as partial scanning, binning, and a hardware LUT (Look Up Table). The new XCD Series of cameras is ideal for industrial machinevision applications such as object recognition, inspection, measurement, alignment, and for microscopy applications in scientific research.

Features

Excellent Picture Quality/ High Frame Rates

The XCD-U100/XCD-U100CR features a UXGA CCD that provides the highest resolution out of all the new XCD cameras. This particular camera is ideal for applications that require the capture of ultra-high image detail.

The XCD-SX90/XCD-SX90CR employs an exclusive Sony CCD and achieves up to 30 fps with SXGA image quality. For applications that require high-speed image capture at up to 90 fps, the XCD-V60/XCD-V60CR is the answer.

	XCD-U100	XCD-U100CR	XCD-SX90	XCD-SX90CR	XCD-V60	XCD-V60CR		
	B&W	Color	B&W	Color	B&W	Color		
	1/1.8-type progressive scan IT CCD		1/3-type progressive scan IT CCD					
	1600 x 1200 (UXGA) 15 fps			x 960 GA)	640 x 480 (VGA)			
			,	fps	90 fps			

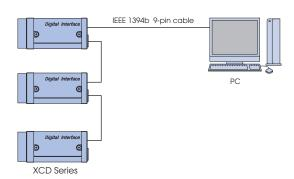
IEEE 1394b Digital Interface

The new XCD Series employs the IEEE 1394b interface which attains high data-transfer rates of up to 800 Mb/s. Since the XCD Series is backward compatible with IEEE 1394a, these cameras can be easily integrated with legacy 1394a systems.

Daisy-chain Configuration

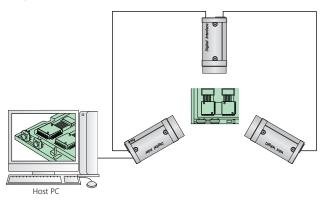
The new XCD cameras are equipped with two IEEE 1394b ports allowing multiple cameras to be daisy-chained and controlled from a single PC. A daisy-chain configuration with a large number of cameras⁻¹ is made possible by their EIAJ 12-pin connector, which allows external power to be supplied to the cameras.

¹ Up to 62 cameras, with additional external power being supplied, can be daisy-chained.



Bus Synchronization

The new XCD Series also features a bus synchronization function enabling users to simultaneously capture images from different angles with multiple cameras by sending a single trigger to all cameras from the host PC. This feature is not only useful for viewing images from different angles, but can be used to recreate a 3D image for more detailed inspection.



Bus Synchronization (Reproduction of 3D Images)

Broadcast Delivery

The broadcast delivery function of the XCD Series can be used to send a software trigger to multiple cameras in a daisy chain. This not only facilitates connections, but eliminates the need for using a hardware trigger which can produce false triggers due to noise. In addition, the broadcast delivery function can be used to simultaneously change camera settings such as shutter speed, exposure, white balance, gain, and more.

Bulk Trigger Mode

The new XCD Series has a bulk trigger mode to allow the capture of up to 16 images in rapid succession using either a software or hardware trigger. This can be used to capture multiple images of an item at different shutter speeds. By doing so, specific areas of that item can be clearly seen without changing the lighting. Also this allows a composite image with a wide dynamic range to be reproduced.



Slow Shutter Speed



High Shutter Speed



Composite Image with Wide Dynamic Range

(simulated images)

Image Buffer

The new XCD Series is equipped with an image buffer, which serves as temporary storage for captured images for later transmission or retransmission. This function allows users to maximize bandwidth in multiple-camera operations or reconfirm specific images as required.

Vertical and Horizontal Partial Scanning

By selecting a particular area of an image to be scanned, users of the XCD Series can reduce data size and increase frame rate to minimize processing time.

Vertical and Horizontal Binning*2

The Vertical binning feature of the XCD series combines image data for every two lines vertically resulting in increased frame rates and reduced processing time. Horizontal binning combines image data for every two pixels horizontally to achieve greater sensitivity, faster capture speeds, and quicker processing.

New Sony 1394.b Driver and SDK

A new low level 1394.b driver for these cameras achieves reliable and efficient image transfer without relying on Microsoft's standard Windows® driver. In addition, the new cameras are backward compatible with the current fcam 1394a driver.

Other Features

Hardware LUT (Look Up Table)

Built-in Real-time 3x3 Image Pre-processing Filter*2

Low Power Consumption

XCD-U100/XCD-U100CR (3.0 W) XCD-SX90/XCD-SX90CR (2.8 W) XCD-V60/XCD-V60CR (2.8 W)

Compact and Lightweight

1 3/4 x 1 5/16 x 2 3/8 inches (44 x 33 x 57.5 mm), (W x H x D) 5 oz. (140 g)

High Shock and Vibration Resistance

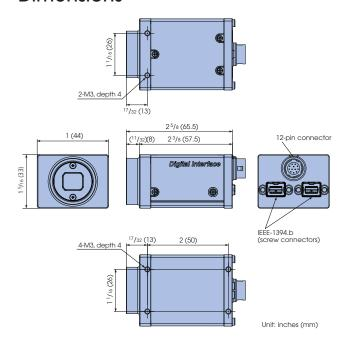
Meets IIDC Ver. 1.31 Specifications

² Available with the XCD-U100, XCD-SX90, and XCD-V60.

Specifications

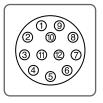
	XCD-U100	XCD-U100CR	XCD-SX90	XCD-SX90CR	XCD-V60	XCD-V60CR			
Image device	1/1.8-type progressive scan IT CCD		1/3-type progressive scan IT CCD						
Standard picture size (H x V)	1600 x 1200 (UXGA)		1280 x 960 (SXGA)		640 x 480 (VGA)				
Cell size	4.4 x 4.4 μm		3.75 x 3.75 μm		7.4 x 7.4 μm				
Resolution depth	Mono 8: 8 bits/pixel	Raw 8: 8 bits/pixel	Mono 8: 8 bits/pixel	Raw 8: 8 bits/pixel	Mono 8: 8 bits/pixel	Raw 8: 8 bits/pixel			
	Mono 16: 10 bits/pixel	Raw 16: 10 bits/pixel	Mono 16: 10 bits/pixel	Raw 16: 10 bits/pixel	Mono 16: 10 bits/pixel	Raw 16: 10 bits/pixel			
Lens mount	C mount								
Digital interface	IEEE1394b-2002 x2, bilingual (screw lock possible)								
Transfer rate	800 / 400 / 200 / 100 Mb/s								
Max. Frame rate (at full resolution)	15 fps		30 fps		90 fps				
Gain control	Manual 0 to 24 dB,	Manual 0 to 18 dB,	Manual 0 to 24 dB,	Manual 0 to 18 dB,	Manual 0 to 24 dB,	Manual 0 to 18 dB,			
	Auto gain	Auto gain	Auto gain	Auto gain	Auto gain	Auto gain			
Shutter speed	1/100,000 to 16s, Auto shutter								
External trigger shutter	Trigger start (Mode 0), Trigger start and exposure duration (Mode 1), Programmable trigger (via the IEEE1394 bus), Trigger inhibit setting, Trigger/Strobe delay setting, Single/Bulk trigger mode								
Image memory	16 MB								
Memory channel	15 channels for parameter settings								
Broadcast delivery	Camera setting, Software trigger via IEEE1394 bus								
Readout features	Partial Scanning, Binning, LUT, 3x3 filter	Partial Scanning, LUT, Bayer Pattern Arrangement, AWB	Partial Scanning, Binning, LUT, 3x3 filter	Partial Scanning, LUT, Bayer Pattern Arrangement, AWB	Partial Scanning, Binning, LUT, 3x3 filter	Partial Scanning, LUT, Bayer Pattern Arrangement, AWB			
Power requirements	DC 8 to 30 V (via IEEE1394b 9-pin cable or 12-pin camera cable)								
Power consumption	3.0 W	(Typ.)	2.8 W (Typ.)		2.8 W (Typ.)				
Dimensions (W x H x D)	1 3/4 x 1 5/16 x 2 3/8 inches (44 x 33 x 57.5 mm) (not including protruding parts)								
Weight	5 oz (140 g)								
Operating temperature	23 to 113 °F (-5 to 45 °C)								
Storage temperature	-22 to 140 °F (-30 to 60 °C)								
Operating humidity	20 to 80% (no condensation)								
Storage humidity	20 to 95% (no condensation)								
Vibration resistance	10 G (20 to 200 Hz)								
Shock resistance	70 G								
Supplied accessories		<u> </u>	Lens mount cap,	Operating instructions	·	<u> </u>			

Dimensions



Pin Assignment 12-pin EIAJ connector

Pin No.			
1	DC IN (Ground)		
2	DC IN		
3	ISO GND		
4	Strobe OUT (Isolated)		
5	GPIO OUT 1- (Isolated)		
6	GPIO OUT 1+ (Isolated)		
7	GPIO IN 1+ (Isolated)		
8	GPIO OUT 2- (Isolated)		
9	GPIO OUT 2+ (Isolated)		
10	GPIO IN 2+ (Isolated)		
11	Trigger IN		
12	ISO GND		



Optional Accessories



Camara Adaptor

Tripod Adapter VCT-ST70I

Isolated type

Weight: Approx. 0.5 oz (14 g)

Dimensions (W x H x D): 1 5/8 x 1/4 x 2 3/8 inches

(40 x 6 x 59 mm)

Cables

DC-700

CCXC-12P02N

CCXC-12P05N

CCXC-12P10N

CCXC-12P25N



Sony Electronics Inc. 1 Sony Drive Park Ridge, NJ 07656 www.sony.com/videocameras

© 2007 Sony Corporation. All rights reserved. Reproduction in whole or in part without written permission is prohibited. Design, features, and specifications are subject to change without notice. All non-metric weights and measurements are approximate. Sony is a registered trademark of Sony Corporation. All other trademarks are the properties of their respective owners.